

LIGHT TOOLS WITH HIGH PRECISION

- Screwdriving technology
- **Workspace Organisation**
- A Safety & Ergonomics



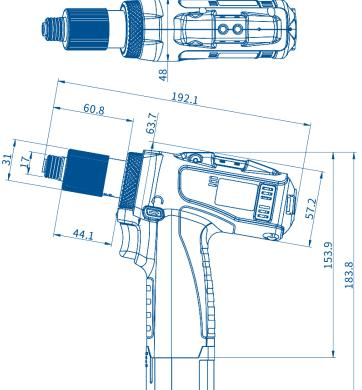
HANDY AUTOMATIC INDUSTRIAL CORDLESS BRUSHLESS LOW TORQUE

Pistol Series

External Dimension







N.m

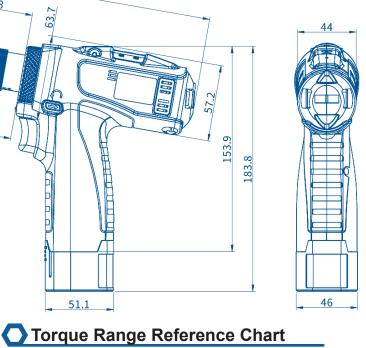
6

5

4

3

2



6.0

4.5

3.0

2.0

PIST0320

Accessories

- KC-28A Included with locker **Torque Locker**
- ID50 **Charge Station**
- SKC-LB1030S **Rechargeable Batteries**







Product Features

- Compact weight ergonomic design.
- Cleaner quieter maintenance free brushless motor.
- Most ideal for areas where cables and hoses impede handling flexibility i.e. car interior electrical cabinet interiors. trains.
- 10.8V Lithium-ion battery.
- Torque locker avoids changing the operator without permission

Specifica	tions					0 🗀	1	2 3	4 5	6 7 8	
Model	Input	Torque (N.m)		Repeatable	Free Speed (r.p.m)		\\/ oight	Size	Applicable	Applicable	Bit Type
	Voltage	Hard Joint	Soft Joint	Torque Accuracy(%)	Н	LO	Weight	GZE	Battery	Charger	ыстуре
PIST0320	10.8V	0.5-2.0	0.5~1.6	+-8%	2700	1900	0.7	189X157	SKC-LB1030S	ID50	B9.5
PIST0830	10.8V	0.8-3.0	0.8~2.4	+-8%	1400	1000	0.7	189X157	SKC-LB1030S	ID50	B9.5
PIST1545	10.8V	1.5-4.5	1.5~3.6	+-8%	800	550	0.7	189X157	SKC-LB1030S	ID50	B9.5
PIST2060	10.8V	2.0-6.0	2.0~4.8	+-8%	650	450	0.7	189X157	SKC-LB1030S	ID50	B9.5

B 9.5





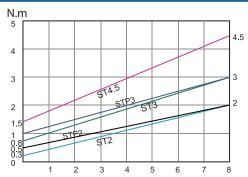
10.8V

ST & STP Series



Torque Range Reference Chart





Product Features

- Unique compact inline design
- LED illumination to light up dark areas
- Status LED to indicate users tigheting results
- 10x lifespan long-lasting contactless micro switch trigger
- The durable auto shut off clutch guarantee 2 million tightening
- Unique compact straight design makes it the perfect tool for standalone station
- The sophisticated auto shut off clutch provides outstanding +-8% torque accuracy
- Adopted maintenance-free brushless motor for clean, quiet and accurate operation
- A fully charged 10.8V lithium-ion battery can tighten up to 4.000 screws
- Auto cut off when low battery to avoid insufficient torque applied to screws
- 40 minutes quick charge
- Torque locker avoids changing the operator without permission



- 90 Degree Attachment KL-1S (Applicable to AS Series)
- ID50 **Charge Station**
- SKC-LB1030S **Rechargeable Batteries**
- KC-28A Included with Tool **Torque Locker**

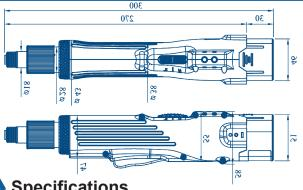


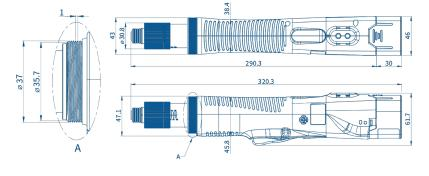
Push to start





External Dimension





Specifications

Model	Input	Torque (N.m)		Repeatable	Free Speed			Size	Applicable	Applicable	
	Voltage	Hard Joint	Soft Joint	Torque Accuracy(%)	н	LO	Weight	LxH(mm)	Battery	Charge Station	Bit Type
ST2	10.8V	0.3~2.0		+-8%	1200	850	0.7	270X60	SKC-LB1030S	ID50	B9.5
ST3	10.8V	0.8~3.0	0.8~3.0	+-8%	1200	850	0.7	270X60	SKC-LB1030S	ID50	B9.5
ST4,5	10.8V	1.5~4.5	1.5~3.6	+-8%	700	500	0.7	270X60	SKC-LB1030S	ID50	B9.5
STP2	10.8V	0.5~2	0.5~1.6	+-8%	1200	-	0.72	290X62	SKC-LB1030S	ID50	B9.5
STP3	10.8V	1~3	1~2.4	+-8%	1200	-	0.72	290X62	SKC-LB1030S	ID50	B9.5

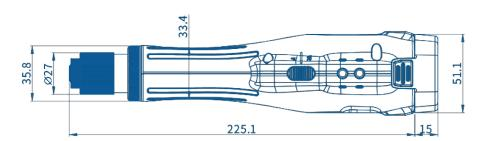


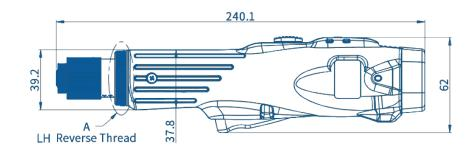
ST Compact series





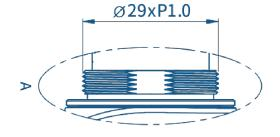
External Dimension





Product Features

- Compact light weight ergonomic design.
- Cleaner, quieter maintenance free brushless motor
- Most ideal for areas where cables and hoses impede handling flexibility i.e. car interior electrical cabinet interiors. trains.
- 7.2V Lithium-ion battery.
- Torque locker avoids changing the operator without permission



▼ Torque Range Reference Chart



Accessories

- 1 SKC-LB0730S Rechargeable Batteries
- 2 ID25 Charge Station
- 3 KC-28A Included with locker Torque Locker







Specifications

	Model	Input Voltage	Torque (N.m)		Repeatable	Free Speed				Applicable	Applicable	
			Hard Joint	Soft Joint	Torque Accuracy(%)	н	LO	Weight	Size	Battery	Charger	Bit Type
	ST1.2	7.2V	0.2~1.2	0.2~0.96	+-8%	1000	700	0.53	225X62	SKC-LB0730S	ID25	B9.5
Г	ST1.2SL	7.2V	0.2~1.2	0.2~0.96	+-8%	500	350	0.53	225X62	SKC-LB0730S	ID25	B9.5

